Table of Contents

Introduction	iv
Purpose of the book	
Who this book is for	
Benefits of the book	
How to Use This Book	٧
For use with individual students	
For use with beginning students	
For use with a whole class of students	
Types of Workbook Pages	vii
Sequence Within a Tier	viii
Tier Instructions and Information pages precede the beginning of each t Be sure to read the Tier Instructions and Information pages before assigning worksh	
Answers are provided on the reverse side of the Tier Instructions and Information pages.	
Workbook Pages	
Tier 1	1
Tier 2	25
Tier 3	57
Tier 4	97
Tier 5	135
Tier 6	187
Certificate of Mastery	233
Record-Keeping Grid	234
Math Facts Baseline Recorder	235
Index of Math Tricks	236
Math Facts Listed by Trick Name	237

Introduction

Two Plus Two is Not Five, Easy Methods to Learn Addition and Subtraction, is a practical, supplementary workbook to teach the addition and subtraction facts to students, and includes tricks from my first book, How to Teach Math Facts, published in 1999 by Teacher Created Resources. The purpose of both books is to help students memorize the math facts. Two Plus Two is Not Five introduces the addition and subtraction facts with many easy-to-learn tricks and provides extensive practice opportunities, because mastery of basic math facts is essential for success in computation skills and solving word problems.

The math tricks and their respective practice pages are arranged in a format that is useful to

- \star parents, \star classroom teachers, \star home schooling educators, \star resource room teachers, and
- ★ tutors.

Teachers and parents will find that this is suitable for learners of any age who need to master the basic addition and subtraction facts. For this reason, the workbook pages were intentionally not designed for a particular grade level.

The 232 reproducible practice pages will appeal to:

- Beginners
- Elementary school children needing instruction, practice, or review of the math facts
- · Children in remedial programs
- Children in accelerated programs who need to memorize math facts
- Children with math disabilities
- Older students who still struggle because they just never memorized the math facts

Parents and teachers will appreciate how easy it is to facilitate the learning process for children.

- Self-explanatory pages are straightforward to administer.
- Lessons can be easily individualized for different learning abilities.
- Most of the pages are divided into two sections so that half sheets can be easily assigned. This will be beneficial for very young learners or those intimidated by a whole page of math to do!
- Math fact cards are assigned to go along with the practice pages.
- Children will remember answers to the addition and subtraction facts because they are learning the tricks, doing written math practice, and reviewing with the math fact cards.
- Math assignments will be completed with confidence and children will enjoy their success.

TIER

TRICK Count by 2s or 2 Ladder

2

4

6

8

10

Practice **Count by 2s**.

Count up by 2-steps.

Try 2 Ladder addition.

(This is also Doubles.)

LOOK. These are the same.

Practice **2 Ladder** and **Doubles**.

Practice 2 Ladder, Backwards 1, and Number +1.

TRICK Rhymes or Count by 3s

Say: Three, six, nine! Who do you think is mighty fine?

3

6

9

Learn

Practice Count by 3s, Number +1, and Backwards 1.

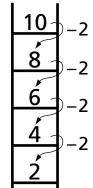
Name

Practice Count by 3s and Zero.

Practice Count by 3s and Right Next to Each Other.

2 Ladder Subtraction

10



Count down by 2-steps.

What is on the step below?

10 6 8

Try 2 Ladder Subtraction.

(This is also Doubles Subtraction.)

Practice 2 Ladder.

Practice 2 Ladder and Magic 9. (Circle) 2 Ladder.

Practice 2 Ladder and Zero.

Tier 4

Instructions and Information

Start with any trick. The tricks may be introduced in any order except:

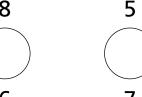
• All the **Big Subtraction** sets of facts should be taught in the given sequence, but each set does not immediately have to follow the set before it.

Page 97-100	Trick Straight Lines	Math fact cards to be assigned: 4+7, 7+4, 11-4, 11-7
101-104	Family Partners	9-4, 9-5
105-108	Number in the Middle	5+7, 7+5, 6+8, 8+6
109-110	Big Subtraction	17-8, 17-9
111-112	Big Subtraction	16-7, 16-9
113-115	Big Subtraction	15-6, 15-9
116-117	Big Subtraction	14-5, 14-9
118-119	Big Subtraction	13-4, 13-9
120-121	Big Subtraction	12-3, 12-9
122-124	Big Subtraction	11-2, 11-9
125-134	Review Pages	

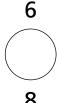
TRICK Number in the Middle with Doubles

What fits in the middle?

LOOK. This is the same.









Learn Number in the Middle with Doubles.

Double 6.

$$\begin{array}{c}
6 \underline{\hspace{0.5cm}} \\
... \\
+8 \\
14
\end{array}$$
7 fits in the middle. $\begin{array}{c}
6 \\
+8 \\
\hline
14
\end{array}$

7 ____ 9
$$\begin{array}{c}
 7 \\
 + 9 \\
\hline
 16
\end{array}$$
8 fits in the middle. $\begin{array}{c}
 7 \\
 + 9 \\
\hline
 16
\end{array}$

7 7+1 9-1
$$\frac{7}{16}$$
 (This is also Magic 9.)

TIER

Look. These are the same.

Practice Number in the Middle.

Practice Number in the Middle and Count by 3s.

TRICK Family Pair

Learn

Think of nose shapes.



Practice Family Pair and Doubles.

Math Facts Listed by Trick Name

Backwards 1

2-1, 3-1, 4-1, 5-1, 6-1, 7-1, 8-1, 9-1, 10-1

Big Subtraction

18-9, 17-8, 17-9, 16-7, 16-9, 15-6, 15-9, 14-5, 14-9, 13-4, 13-9, 12-3, 12-9, 11-2, 11-9

Big Subtraction Shortcut

10-4, 10-6 · 12-5, 12-7 · 14-6, 14-8

Count by 3s

3+6, 6+3 · 9-3, 9-6

Curvy Numbers

3+5, 5+3 · 8+5, 5+8 8-3, 8-5 · 13-5, 13-8

Double +1

2+3, 3+2 · 3+4, 4+3 · 4+5, 5+4 5+6, 6+5 · 6+7, 7+6 · 7+8, 8+7 8+9, 9+8

Doubles

1+1, 2+2, 3+3, 4+4, 5+5, 6+6, 7+7, 8+8, 9+9 · 2-1, 4-2, 6-3, 8-4, 10-5, 12-6, 14-7, 16-8, 18-9

Family Pair

2+7, 7+2 · 2+5, 5+2 · 3+8, 8+3

Family Partners

5-2, 5-3 · 7-3, 7-4 · 9-4, 9-5 9-2, 9-7 · 7-2, 7-5 · 11-5, 11-6 13-6, 13-7 · 15-7, 15-8 · 11-3, 11-8

Looks Like Number in the Middle

4-2 · 5-3 · 6-4 · 7-5 · 8-6 9-7 · 10-8

Lots of 4s

4+8, 8+4 · 12-4, 12-8

Magic 9

9+2, 2+9 · 9+3, 3+9 · 9+4, 4+9 9+5, 5+9 · 9+6, 6+9 · 9+7, 7+9 9+8, 8+9 · 9+9

Number in the Middle

1+3, 3+1 · 2+4, 4+2 · 3+5, 5+3 4+6, 6+4 · 5+7, 7+5 · 6+8, 8+6 7+9, 9+7

Number +1

1+1 · 2+1,1+2 · 3+1, 1+3 1+4, 4+1 · 1+5, 5+1 · 1+6, 6+1 1+7, 7+1 · 1+8, 8+1 · 1+9, 9+1

Right Next to Each Other

2-1, 3-2, 4-3, 5-4, 6-5, 7-6, 8-7, 9-8, 10-9

Straight Lines

4+7, 7+4 · 11- 4, 11-7

Stretch

3+7, 7+3 · 10-3, 10-7

2 Ladder

2+2 · 2+4, 4+2 · 2+6, 6+2 · 2+8, 8+2 4-2, 6-2, 8-2, 10-2 · 6-4, 8-6, 10-8

Zero

1+0, 2+0, 3+0, 4+0, 5+0, 6+0, 7+0, 8+0, 9+0, 0+1, 0+2, 0+3, 0+4, 0+5, 0+6, 0+7, 0+8, 0+9 · 9-9, 8-8, 7-7, 6-6, 5-5, 4-4, 3-3, 2-2, 1-1 · 9-0, 8-0, 7-0, 6-0, 5-0, 4-0, 3-0, 2-0, 1-0

Copyright @ 2006 Susan Greenwald. All rights reserved.

Two Plus Two Is Not Five, Easy Methods to Learn Addition and Subtraction